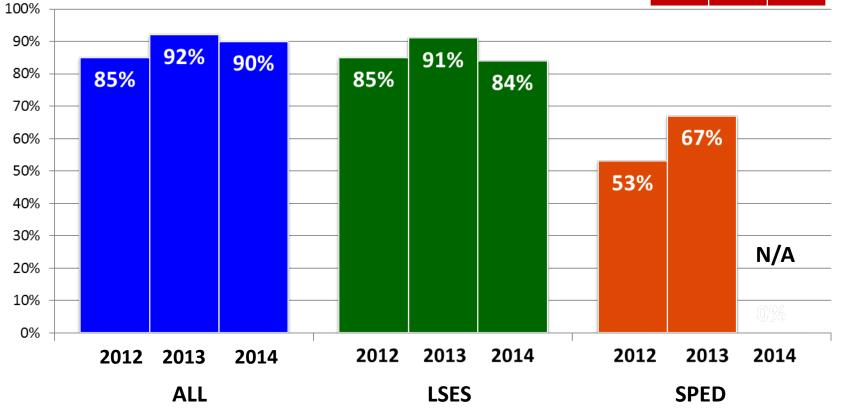
### **IOWA ASSESSMENTS – GRADES 3-5**



Percentage of students proficient on Iowa Assessments

2015 Goal			
All	LSES	SpEd	
93%	91%	71%	

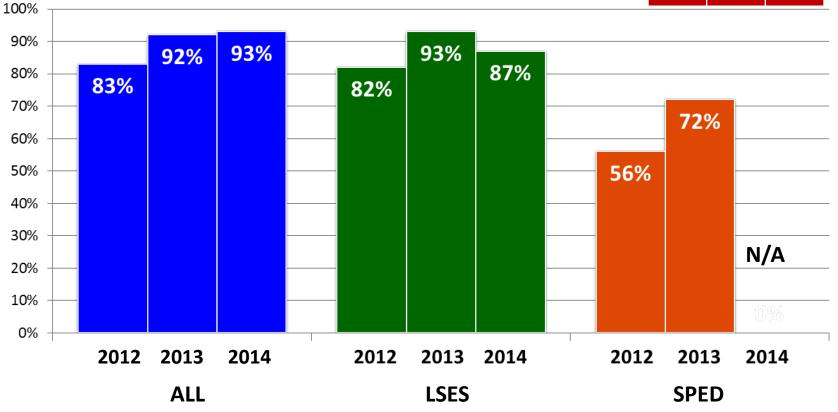


### **IOWA ASSESSMENTS – GRADES 3-5**

Percentage of students proficient on Iowa Assessments



2015 Goal			
All	LSES	SpEd	
95%	93%	75%	

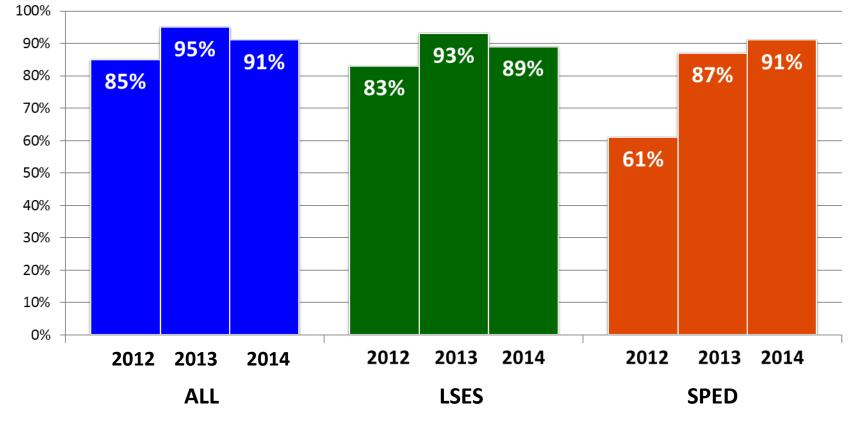


### **IOWA ASSESSMENTS – GRADES 3-5**



Percentage of students proficient on Iowa Assessments

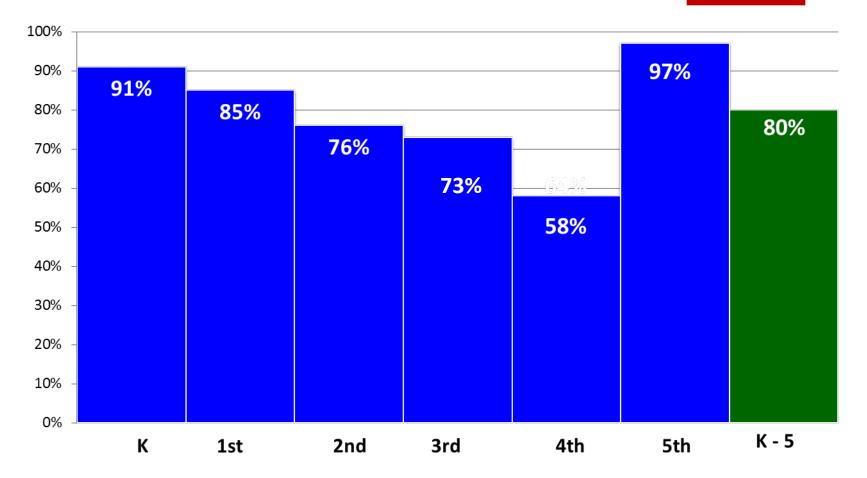
2015 Goal			
All	LSES	SpEd	
95%	95%	95%	



### **FAST ASSESSMENT**

## READING

Percentage of students scoring at or above benchmark



Goal 85%

## **FAST ASSESSMENT**

MATH

Percentage of students scoring at or above benchmark

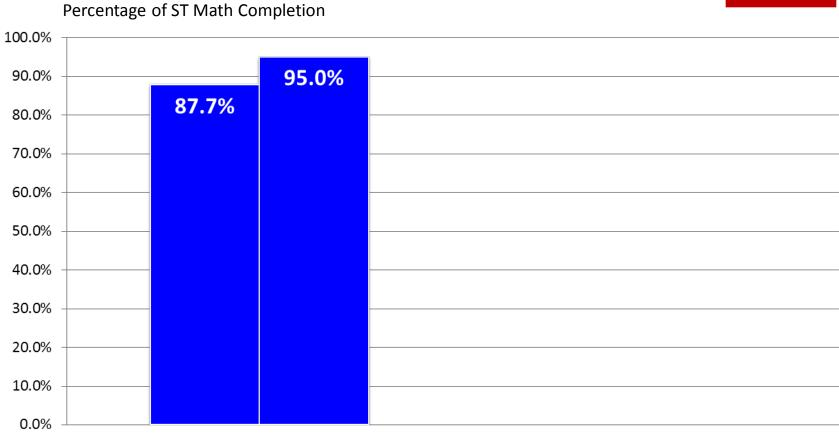
100% 90% 86% 86% 80% 82% 83% 78% 70% 70% 60% 60% 50% 40% 30% 20% 10% 0% К-5 2nd 4th 5th Κ 1st 3rd

Goal

83%

## **ST MATH IMPLEMENTATION**

#### DISTRICT MATH SUPPORT PROGRAM

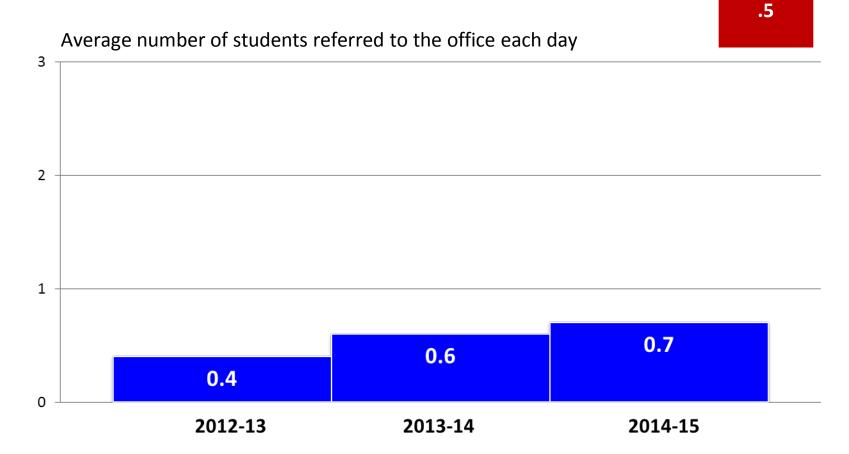


2013-14 2014-15

95%

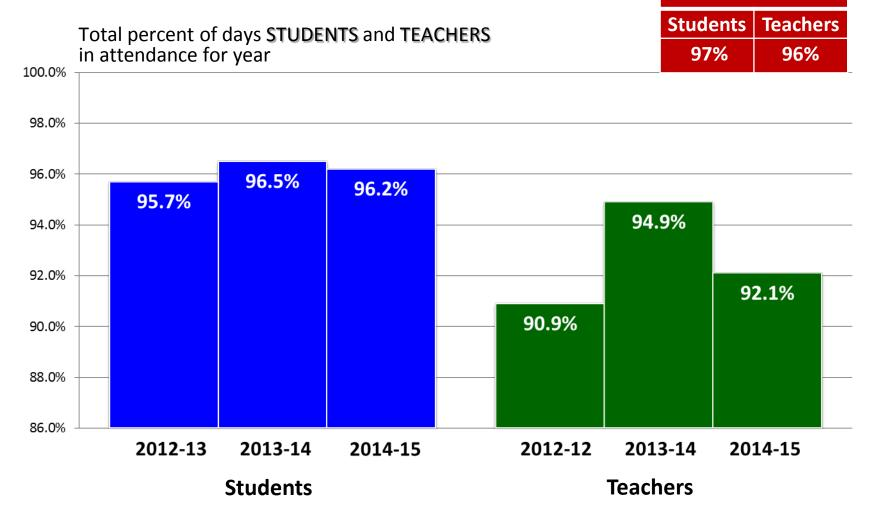
Goal

# BEHAVIOR



Goal

# ATTENDANCE



Goal

# ATTENDANCE

Percentage of students missing 5 or less days for entire year 75% 70% 65% 60% 63% 55% 55% 53% 50% 45% 40% 35% 30% 2012-13 2013-14 2014-15

Goal

65%