Fall 2020 Panorama Survey

Student, Staff, Teacher, and Family Results

Student Survey

4th Grade LES Students



Panorama Student Survey (School-Level) 3-5

Save as PDF 143 responses | show breakdown Compared to @ others nationally \$ Change since Fall 2019 @ Topic 00000 School Teacher-Student A 6 83% Relationships Greatest increase 80th-99th percentile School Rigorous 80% **v** 1 Expectations 60th-79th percentile 00000 **77**% **4** 3 Valuing of School 80th-99th percentile 00000 72% School Climate 60th-79th percentile 0 0 0 0 0 A 5 67% School Safety 60th-79th percentile 65% 0 **School Engagement**

60th-79th percentile



Student SEL Survey

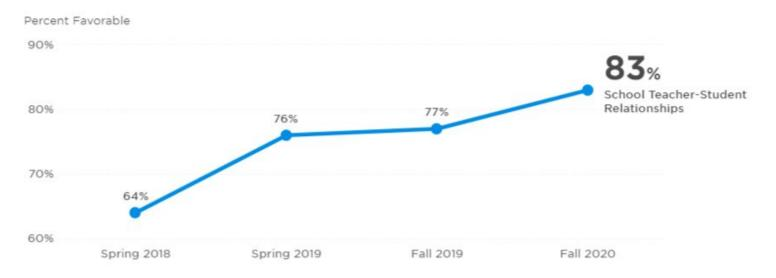
How did students perceive their own social-emotional skills?

SEL Student Competencies: Grades 3-5 Save as PDF 147 responses | show breakdown Compared to @ others nationally \$ Change since Fall 2019 @ Topic 0 0 0 0 0 **▲** 0.1 Self-Management 60th-79th percentile 0 0 0 0 0 3.9 **▲** 0.1 Social Awareness 60th-79th percentile **▲** 0.2 3.7 Grit 40th-59th percentile 0000 **▲** 0.2 3.7 **Growth Mindset** 80th-99th percentile ▲ 0.1 Self-Efficacy 60th-79th percentile

School Teacher-Student Relationships

Based on 143 responses

How strong the social connection is between teachers and students within and beyond the school.



Staff Surveys

(non-teaching staff members)

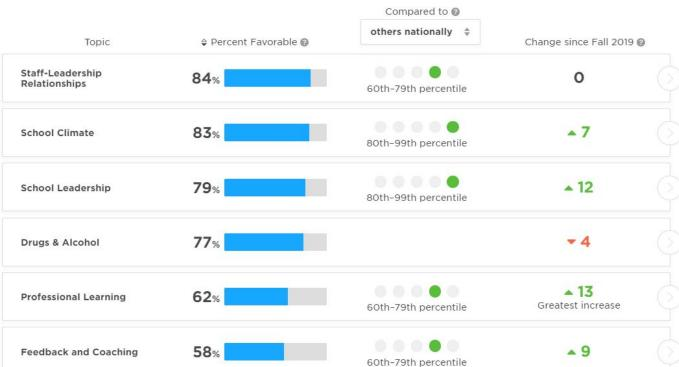


Staff Survey

What feedback did teachers & staff have for their school?

Panorama Staff Survey

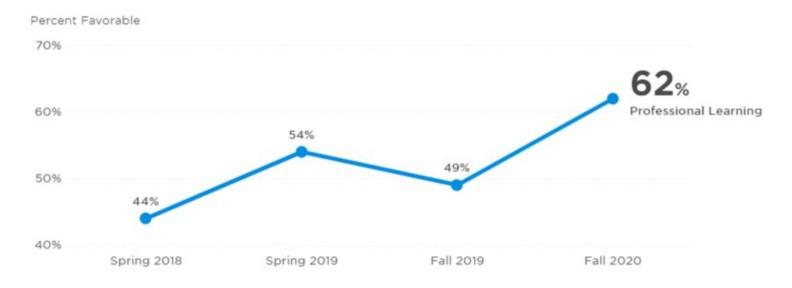
10 responses Save as PDF



Professional Learning

Based on 10 responses

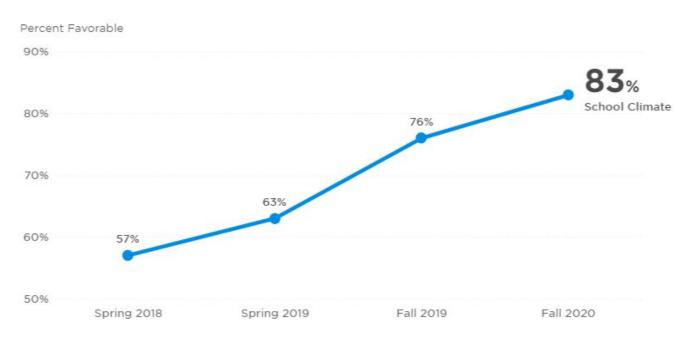
Perceptions of the amount and quality of professional growth and learning opportunities available to faculty and staff.



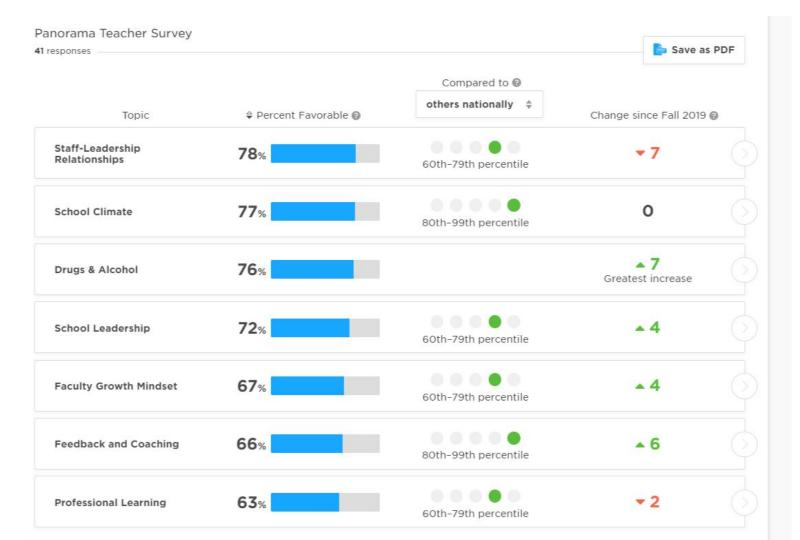
School Climate

Based on 10 responses

Perceptions of the overall social and learning climate of the school.



Teacher Surveys



School Climate

Based on 41 responses

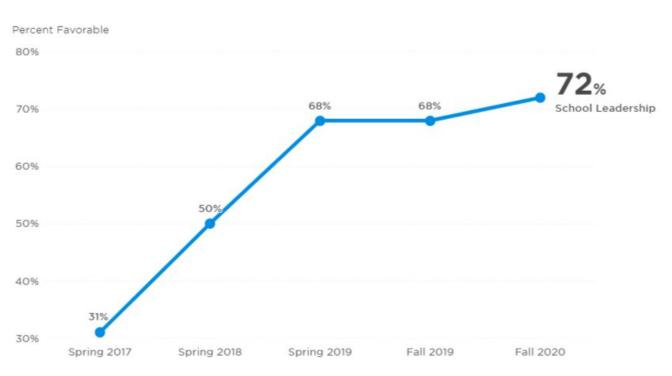
Perceptions of the overall social and learning climate of the school.



School Leadership

Based on 41 responses

Perceptions of the school leadership's effectiveness.



Drugs & Alcohol

Based on 41 responses



Family Survey



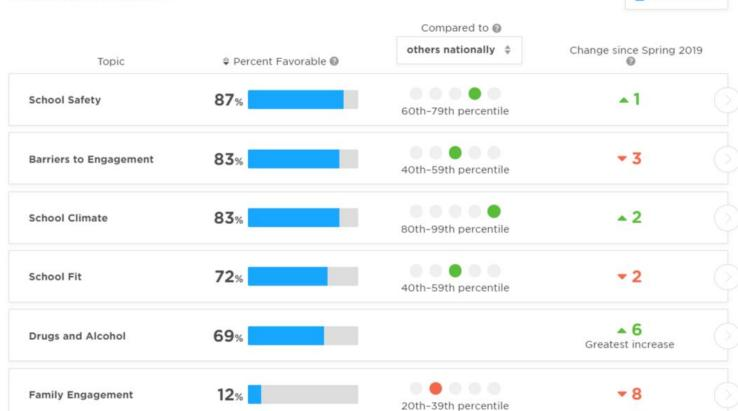
Family Survey

What feedback did family members have for their school?

Family-School Relationships Survey

47 responses | show breakdown







Based on 47 responses

How have results changed over time?

Percent Favorable

80%



50%

Spring 2019

Fall 2020

School Climate

Based on 47 responses

Perceptions of the overall social and learning climate of the school.

