

CT Lead Cohort

Annandale High School

October 10, 2023





Learning Target

Today I will plan for an upcoming CT agenda

So that I can support my team in examining evidence of student learning.

I'll know I've got it when my plan and agenda include communication, structures to support conversations, and actional outcomes.



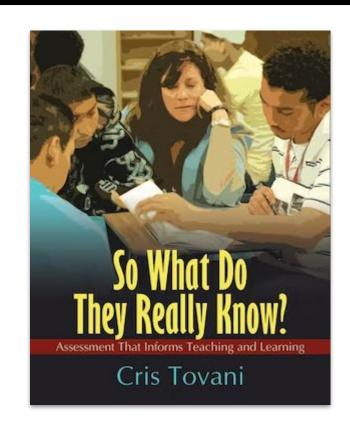
Agenda

- Grounding
- Examining Evidence of Student Learning
- Planning for Responding
- Upcoming



A Focus on Learning

"Everything we put in front of kids is an **opportunity to learn about what they know** and what they need."





High Quality Instruction

Evidence of **Learning Targets** Scaffolds Academic Task **Student Learning** Guide teachers' Empowers teachers & The level of thinking Help students to planning and students' students are expected perform a task that students by telling us would otherwise be out what they know, where learning: to do, as well as what Today I will . . . they are doing and of reach they're stuck, & what So that I can... how they are doing it they need to keep I'll know I've got it learning when...

March 2020

April 2022

April 2023



At Your Tables

What is something you're going to put in front of your students in a recent or upcoming lesson that will give your CT an opportunity to learn about what they know?



When planning student practice, we ask...

- → What will this evidence teach us about our students' learning?
- → Is this the right evidence to know if each of our students have learned what they need yet or not?
- → What will we do as a result of gathering this evidence?



Thinking About Evidence

What will this evidence teach us? Is this the right evidence?	
What evidence are we bringing to examine together? Why this evidence? What information are we looking for in this evidence?	
What should each CT member bring? Ex: - Multiple copies of one student's work sample - Multiple students' work samples - Hard copies or links	
How will we examine the evidence? Ex: - As a whole group - In pairs or small groups - What structures will support the conversation?	
What are we looking for? Ex: - What was our intended learning? - What is present (what students demonstrate they know) - What is absent (what students have not yet demonstrated) - Breakdown of understanding	

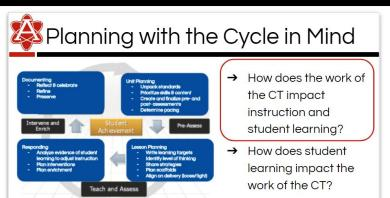


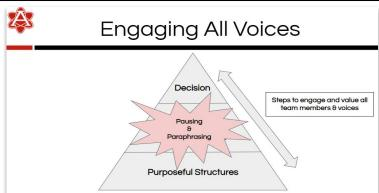
Agenda

- Grounding
- Examining Evidence of Student Learning
- Planning for Responding
- Upcoming



Facilitating Our Teams







Cultivating a Culture of Accountability

- → Proactively (over)communicating expectations
- → Responsively addressing behaviors or issues that may arise



Facilitating Decision Making

Pay Attention To The Process

- Agree on the problem or vision before going on to solutions.
- Agree on the criteria before evaluating the alternatives.
- Keep summing up the agreements.
- Look for ways of breaking fixation and redefining the problem/solution.









Leading Our Teams

As we plan for our teams to examine evidence, we consider...

If our outcome is to develop responses to students' needs, what does my team need to do before the meeting & during the meeting to best set us up for this outcome?



When planning student practice, we ask...

- → What will this evidence teach us about our students' learning?
- → Is this the right evidence to know if each of our students have learned what they need yet or not?
- → What will we do as a result of gathering this evidence?



What evidence are we bringing to examine together?	
Why <u>this</u> evidence? What information are we looking for in this evidence?	
What should each CT member bring?	



What evidence are we bringing to examine together?	Personal narratives
Why <u>this</u> evidence? What information are we looking for in this evidence?	
What should each CT member bring?	



What evidence are we bringing to examine together?	Personal narratives
Why <u>this</u> evidence? What information are we looking for in this evidence?	- Formative draft that needs revision for summative
What should each CT member bring?	



What evidence are we bringing to examine together?	Personal narratives
Why <u>this</u> evidence? What information are we looking for in this evidence?	 Formative draft that needs revision for summative Where students are in their writing aligned to summative rubric
What should each CT member bring?	



What evidence are we bringing to examine together?	Personal narratives
Why <u>this</u> evidence? What information are we looking for in this evidence?	 Formative draft that needs revision for summative Where students are in their writing aligned to summative rubric
What should each CT member bring?	3-4 randomly selected & printed student narratives



Agenda

Unit/Initiative	Agenda Items/Notes	New Action Items
Unit 1 - Memoir	Personal Narrative formatives - due today/tomorrow Summative due in three weeks	 For next CT on Wednesday: Every CT member should print and bring 3-4 students' formative personal narratives They do not have to be graded Try to select a variety of anticipated proficiency levels



How will we examine the evidence?	
What are we looking for?	
How will we capture and discuss what we notice about what students know & need?	
If this was not the right evidence, why? What are our next steps to gather that evidence?	



How will we examine the evidence?	Pairs - each pairing gets 4-5 narratives
What are we looking for?	
How will we capture and discuss what we notice about what students know & need?	
If this was not the right evidence, why? What are our next steps to gather that evidence?	



How will we examine the evidence?	Pairs - each pairing gets 4-5 narratives
What are we looking for?	Trends on what is PRESENT in students' writing
How will we capture and discuss what we notice about what students know & need?	
If this was not the right evidence, why? What are our next steps to gather that evidence?	



How will we examine the evidence?	Pairs - each pairing gets 4-5 narratives
What are we looking for?	Trends on what is PRESENT in students' writing
How will we capture and discuss what we notice about what students know & need?	Common slide with a table for each group to capture ideas
If this was not the right evidence, why? What are our next steps to gather that evidence?	



How will we examine the evidence?	Pairs - each pairing gets 3-4 narratives
What are we looking for?	Trends on what is PRESENT in students' writing
How will we capture and discuss what we notice about what students know & need?	Common slide with a table for each group to capture ideas Discuss & make decisions as a whole group
If this was not the right evidence, why? What are our next steps to gather that evidence?	



Agenda

Unit/Initiative	Agenda Items/Notes	New Action Items
Unit 1 - Memoir	 Personal Narrative Strategy Ladder Part 1: Work with a partner; together, read randomized personal narratives and decide together if they each are highest proficiency through lowest (4, 3, 2, 1) Part 2: Work with a new partner; together, read your assigned new pile; capture what students know and are able to do in the document - be super specific Part 3: Whole group - examine what students at each level know and are able to do; determine and capture how we will move each level to the next level 	



Work Time

Reflect on these questions to help inform an upcoming agenda for your CT.

What will this evidence teach us? Is this the right evidence?	
What evidence are we bringing to examine together? Why this evidence? What information are we looking for in this evidence?	
What should each CT member bring? Ex: - Multiple copies of one student's work sample - Multiple students' work samples - Hard copies or links	
How will we examine the evidence? Ex: - As a whole group - In pairs or small groups - What structures will support the conversation?	
What are we looking for? Ex: - What was our intended learning? - What is present (what students demonstrate they know) - What is absent (what students have not yet demonstrated) - Breakdown of understanding	
How will we capture and discuss what we notice about what students know & need?	
If this was not the right evidence, why? What are our next steps?	



Agenda

- Grounding
- Examining Evidence of Student Learning
- Planning for Responding
- Upcoming



Grounding

"When I don't pay attention to what students are doing, I end up planning in a vacuum and not giving them what they need."

-Cris Tovani



When planning student practice, we ask...

- → What will this evidence teach us about our students' learning?
- → Is this the right evidence to know if each of our students have learned what they need yet or not?
- → What will we do as a result of gathering this evidence?



Our Mindset Commitments

- → All kids can learn
- → Collective ownership
- → Culture of problem solving
- → Embrace data
- → Presume positive intent
- → Conversation is the relationship

We believe in every student.



Responding

Making Immediate Adjustments

- Within the current unit and/or lesson
- Based on what students know and need next
- Revising or adding lessons; flexible pacing



Individualizing Instruction

- Using data to drive SGs and/or conferences
- Quick, actionable checks for understanding
- Differentiating tasks based on need
- Reteach & enrich



Responding with Whole Group Instruction

- Majority of class missed a skill
- Flexibility with pacing
 - Slowing down
 - Speeding Up
- Intentionality with the task
 - O Where did they struggle?
- Spiraling Skills
 - Embedding opportunities for practice within upcoming lessons or units






Responding to Individuals

"If I notice that only a few students are struggling with a process or piece of content, I call that small group of students together to give them more instructional support rather than planning a mini-lesson for the whole class."

- Cris Tovani





Planning Our Response

 What are some ways that we can use the data to respond to the student's needs? How will my team make this decision? How will we identify the specific students we are addressing? 	Small Groups - record students who need the group in spreadsheet
 How can we ensure the structure of our block allows us to have time to respond? When will we provide this response in our classes? 	
 What resources do we need? What assignments can we adjust? What tasks should be delegated? 	



Planning Our Response

 What are some ways that we can use the data to respond to the student's needs? How will my team make this decision? How will we identify the specific students we are addressing? 	Small Groups - record students who need the group in spreadsheet
 How can we ensure the structure of our block allows us to have time to respond? When will we provide this response in our classes? 	Short focus lessons, rotate through three groups during worktime
 What resources do we need? What assignments can we adjust? What tasks should be delegated? 	



Planning Our Response

•	What are some ways that we can use the data to respond to the student's needs? How will my team make this decision? How will we identify the specific students we are addressing?	Small Groups - record students who need the group in spreadsheet
•	How can we ensure the structure of our block allows us to have time to respond? When will we provide this response in our classes?	Short focus lessons, rotate through three groups during worktime
•	What resources do we need? What assignments can we adjust? What tasks should be delegated?	Slide decks, each teammate will create 2-3 slide decks for whole team use



English 9: Collaboratively Responding

10 mins	Assign SG Lessons from Data Dialogue	Goal: Split up small group work and assign to teammates. Review a slide template that lays out SG format.	☐ Unit 1 Journal #1 Data Dialogue Small Group Writing Folder □ Small Group Writing Template	Due Date next CT!
			Ac	etion Plan



English 9: Collaboratively Responding

Step 3: Extending Student Learning and Lessons

Honors	Team Taught and Gen Ed	Self-Contained
 Writer's voice and style (not following a specific formula or model for writing) ENGLUND Rethinking what a paragraph looks like and can look like (not just 5 sentences, etc.) ENGLUND Expanding vocabulary for transitions HINES Evaluating the strength of evidence LOCKWOOD Adding imagery in details (helping the reader visualize things) LOCKWOOD 	 Sentence variety LOCKWOOD Correct punctuation HINES Elaboration on multiple parts of their writing CARBUTT Conclusion that wraps up their thinking ENGLUND Syntax (not starting sentences with because and/or SVO) CLAY Variety of transitions to help with organization (ABURDEINEH) Mini warm ups (Spot the mistakes) (BERNARDO) 	Teaching transitions BERNARDO Elaborating details without using the sentence stems (add "b use" to ences) CLAY Action Plan



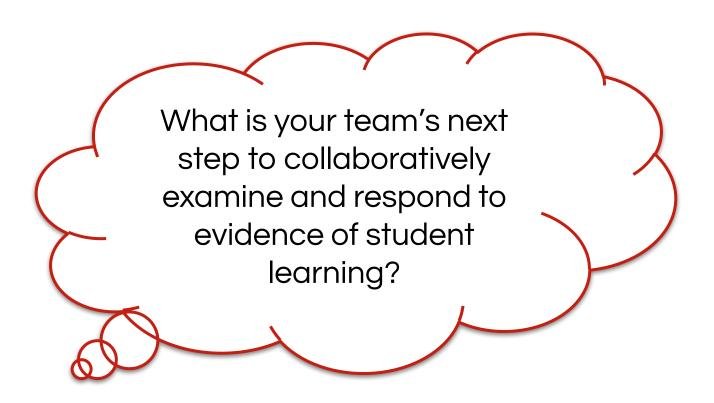
Work Time

Reflect on these questions to help inform an upcoming agenda for your CT.

Wh	What will we do as a Result?	
What are some ways that we can use the data to respond to the student's needs? - Reteaching Whole Group - Responding to Individuals - Small Group - Conferences - Differentiated Tasks How will my team make this decision? How will we identify the specific students we are addressing?	€	
How can we ensure the structure of our block allows us to have time to respond? When will we provide this response in our classes?		
What resources do we need? What assignments can we adjust? What tasks should be delegated?		



At Your Tables





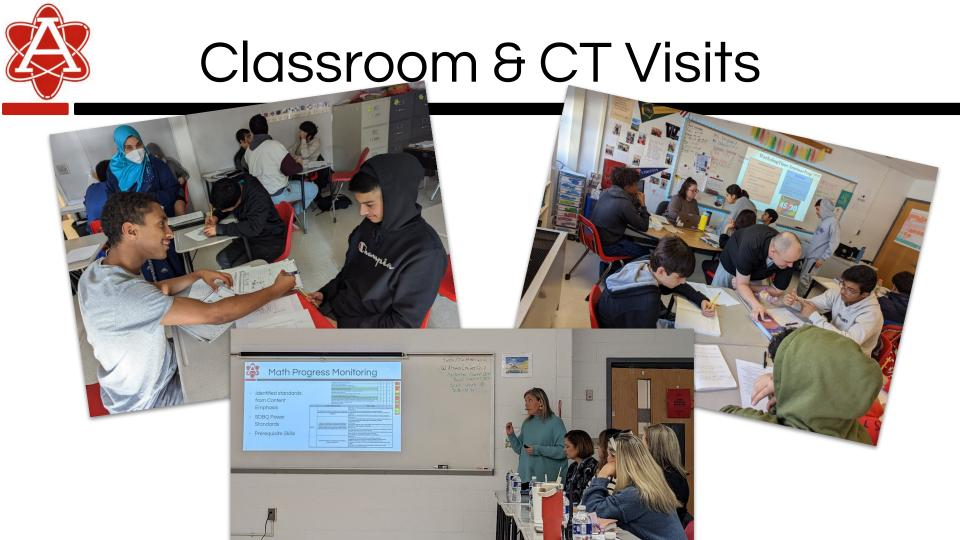
Agenda

- Grounding
- Examining Evidence of Student Learning
- Planning for Responding
- Upcoming



W4 Check-Ins

- October 13 W4 lesson
 - Overview of the purpose of check-ins
 - Opportunity to reflect
- October 17-27 Check-In conversations
 - Individual conversations
 - Time for completing school work / study hall





At a glance

October 11

PSAT / SAT Day Early Release

October 13

Student of the Month Celebration

October 16 & 19

Band & Orchestra Concerts, 7pm

November 3

End of Quarter, Early Release



Thank You