

AGENDA

- Collective Commitments
- Collaborative Learning
 - > Chapter 2: Engineering Engaging Conversations
 - > Chapter 3: Questioning
- Sign Up for Sharing
- **❖** Assessment Coaching Preparation
- **❖** △ Breakout Sessions
 - Elementary: Conference Room C
 - ➤ Middle & High: Board Room



Collective Commitments

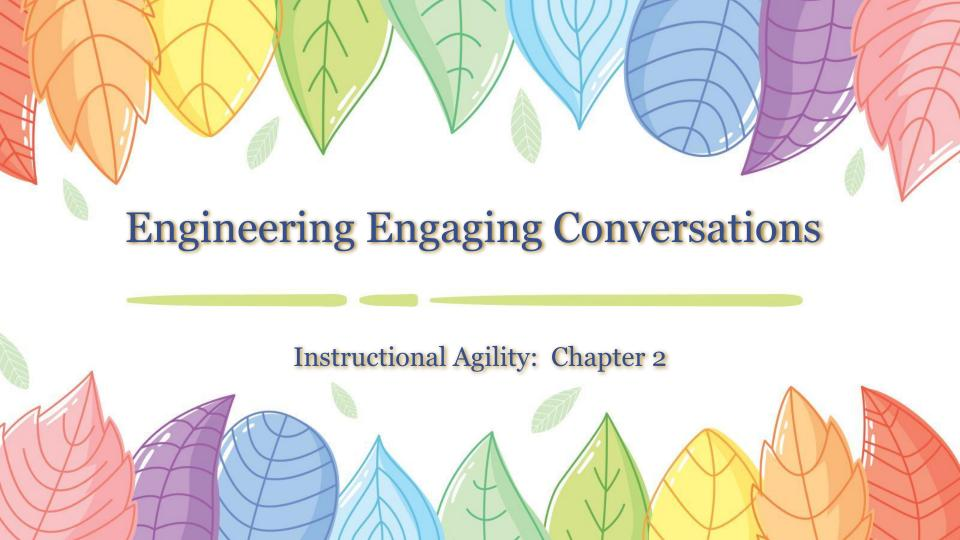
2019-2020 Commitments





The Culture of Learning





Chapter 2

- Number off
- Even numbers join the center of the circle. You may take your book.
- ❖ Odd numbers stand around outside of circle with notepad and pen.
- ❖ Even number group will discuss the topic or question presented.
- ♦ Odd number group will listen without comment. Their assignment is to find 2 or 3 "takeaways" from the discussion.
- ❖ After 10-15 minutes, switch.



Discussion Circle: Discussion #1

How would you describe the practice of engineering engaging conversations and how does this connect to instructional agility?



Chapter 2: Strategies & Tools

Small Group Presentation

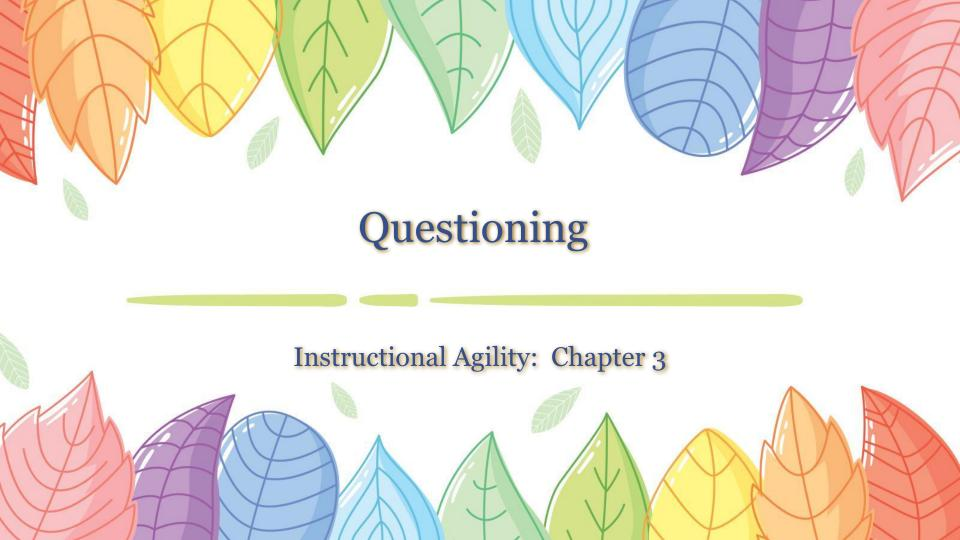
- 5 Small Groups, 1 Strategy per group
- **❖** Prepare 5-minute presentation
 - Describe the Strategy
 - > Explain the Tools
 - > Can use chart to create a visual
- 10-minutes to develop presentation and choose presenters
- Present your Strategy and Tools



Discussion #1 Process Evaluation

What do we need to change to improve learning?





Chapter 3

- Keep your number.
- ❖ Odd numbers join the center of the circle. You may take your book.
- Even numbers stand around outside of circle with notepad and pen.
- ❖ Odd number group will discuss the topic or question presented.
- Even number group will listen without comment. Their assignment is to find 2 or 3 "takeaways" from the discussion.
- ❖ After 10-15 minutes, switch.



Discussion Circle: Discussion #2

Discuss the importance of using effective questioning practices to promote instructional agility.

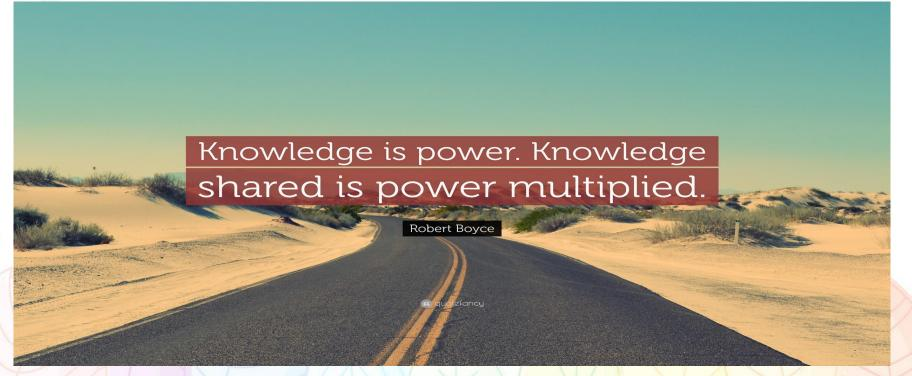


Chapter 3: Strategies & Tools

Group Presentation

- 2 Groups, 2 Strategies per group
- **❖** Prepare 8-minute presentation
 - Describe the Strategy
 - > Explain the Tools
 - > Can use chart to create a visual
- 10-minutes to develop presentation and choose presenters
- Present your 2 Strategies and any Tools

Using What We Have Learned





Sharing & Learning

- Sharing Process
 - ➤ Sign-Up List
 - > Shared Drive
- **❖** Kim's Sharing for Today
 - > S.M.A.R.T Goal extension
 - ➤ Janel Keating: White River School District (WA)
 - Team Analysis of Common Assessment

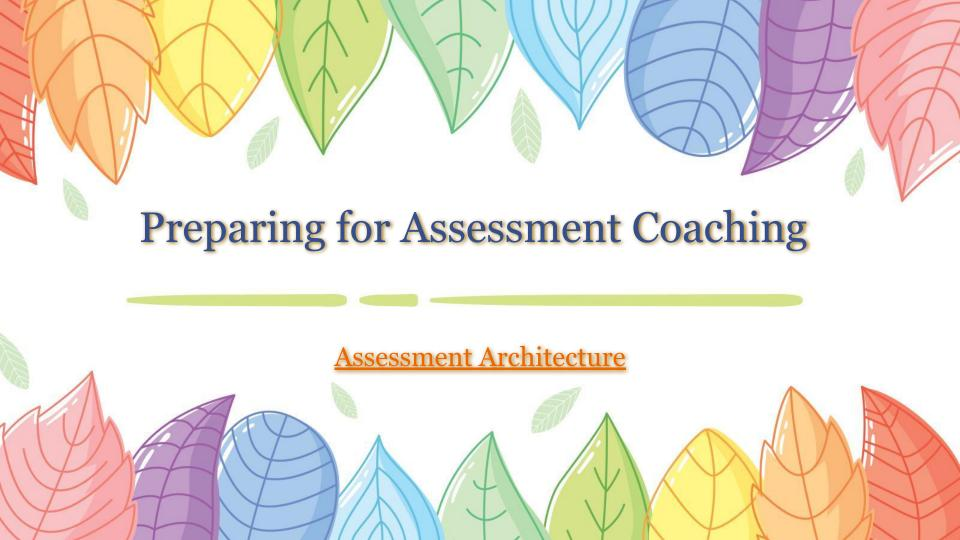




Upcoming Events!

- ♦ October 17: Strategic and Proactive School presentations
- ♦ October 23-24: Assessment Coaching Phase 1
- October 28-29: Elementary Principals to visit 2 DuFour Award winning schools
- November 1: Reading Training begins
- November 19: Next Meeting Special Visitor
- S.I.T. visits





Next Meeting

Instructional Agility: Chapters 4 & 5





Breakout Sessions

- **Middle School & High School:**
 - > Board Room

- **Elementary:**
 - > Conference Room C

