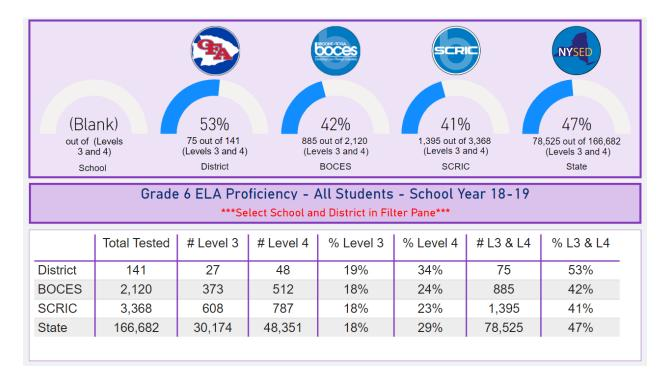
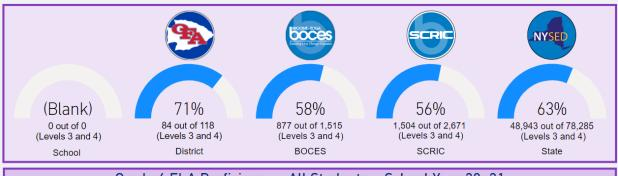
OAMS - ELA Grades 6-8 - Multiple Years

Grade 6 ELA:



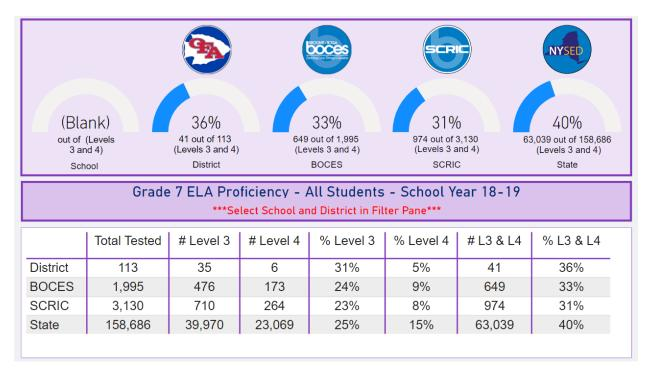


Grade 6 ELA Proficiency - All Students - School Year 20-21 ***Select School and District in Filter Pane***

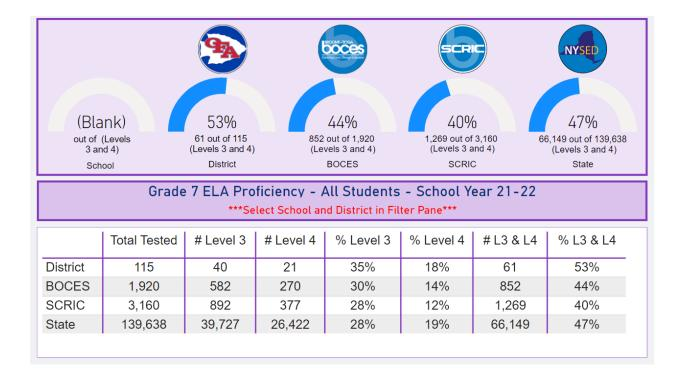
	Total Tested	# Level 3	# Level 4	% Level 3	% Level 4	# L3 & L4	% L3 & L4
School	0	0	0			0	
District	118	33	51	28%	43%	84	71%
BOCES	1,515	462	415	30%	27%	877	58%
SCRIC	2,671	793	711	30%	27%	1,504	56%
State	78,285	22,120	26,823	28%	34%	48,943	63%

		9		ooces	SCR	C	NYSED
(Blar	nk)	62%		54%	52%	, D	56%
out of (L 3 and		81 out of 130 (Levels 3 and 4)	1,053 out of		1,651 out of (Levels 3 a		8,658 out of 139,995 (Levels 3 and 4)
Scho	·	District	BOCES		SCRIC		State
	Grade			All Students		ear 21-22	
	Total Tested # Level 3 # Level 4 % Level 3 % Level				% Level 4	# L3 & L4	% L3 & L4
District	130	39	42	30%	32%	81	62%
BOCES	1,938	478	575	25%	30%	1,053	54%
SCRIC	3,176	791	860	25%	27%	1,651	52%
State	139,995	33,189	45,469	24%	32%	78,658	56%

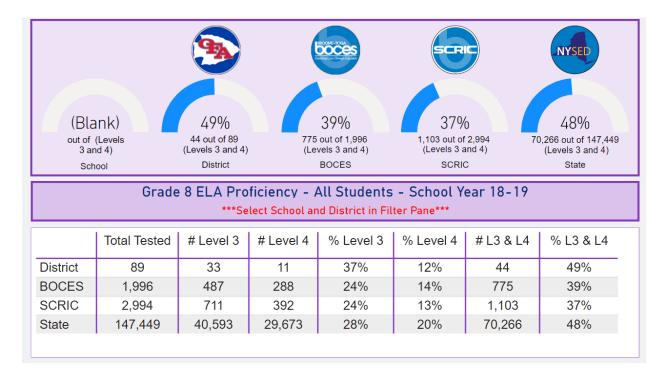
Grade 7 ELA:

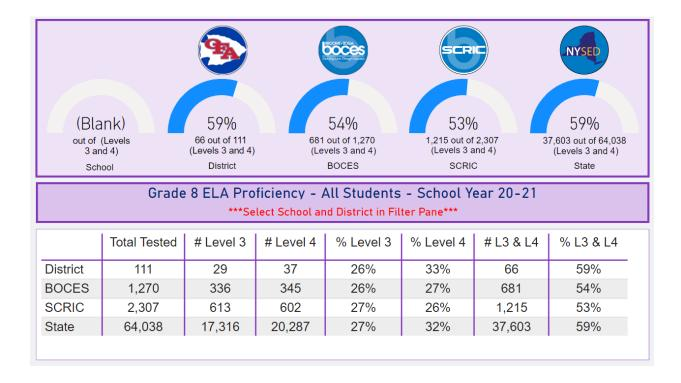


					SCR	9	NYSED
(Blar	nk)	38%		42%	38%	, D	49%
out of (L 3 and		43 out of 114 (Levels 3 and 4)		out of 1,448 vels 3 and 4)	984 out of 2 (Levels 3 a		5,565 out of 73,298 (Levels 3 and 4)
Scho		District	BOCES		SCRIC		State
	Grade			All Students		ear 20-21	
	Total Tested # Level 3 # Level 4 % Level 3			% Level 3	% Level 4	# L3 & L4	% L3 & L4
District	114	29	14	25%	12%	43	38%
BOCES	1,448	412	193	28%	13%	605	42%
SCRIC	2,570	691	293	27%	11%	984	38%
State	73,298 21,977		13,588	30%	19%	35,565	49%



Grade 8 ELA:



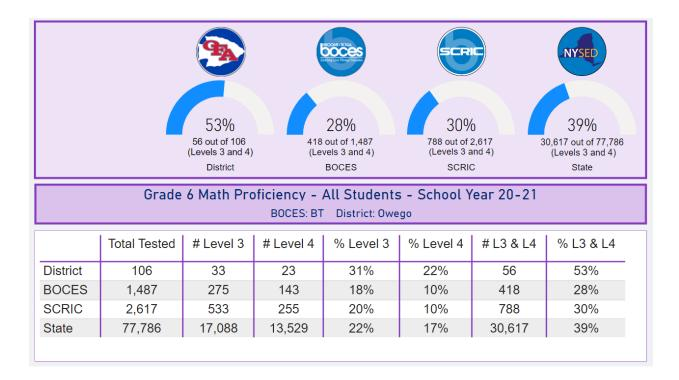


		9		ACCERT OF THE ACCERT	SCR		NYSED
(Bla	ink)	35%	43%		41%		49%
out of 3 an		45 out of 127 (Levels 3 and 4)	804 out of 1,871 (Levels 3 and 4)		1,246 out of 3,030 6 (Levels 3 and 4)		5,551 out of 133,867 (Levels 3 and 4)
Sch	,	District	BOCES		SCRIC		State
	Grade			All Students		ear 21-22	
	Total Tested	# Level 3	# Level 4	% Level 3	% Level 4	# L3 & L4	% L3 & L4
District	127	33	12	26%	9%	45	35%
BOCES	1,871	542	262	29%	14%	804	43%
SCRIC	3,030	841	405	28%	13%	1,246	41%
State	133,867	37,919	27,632	28%	21%	65,551	49%

OAMS - Math Grades 6-8 - Multiple Years

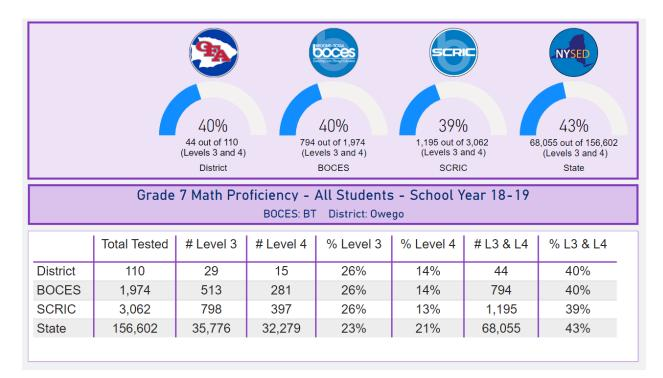
Grade 6 Math:

		9	(ooces	SCR	C	NYSED		
64% 88 out of 138 (88 out of 138 (29 out of 2,086 (1,380 out of 3,296 1,380 out of 3,296 (1,000 to 13,296 (1,000									
		(Levels 3 and 4) District	(Levels 3 and 4) BOCES		(Levels 3 and 4) SCRIC		(Levels 3 and 4) State		
Grade 6 Math Proficiency - All Students - School Year 18-19 BOCES: BT District: Owego									
	Total Tested	# Level 3	# Level 4	% Level 3	% Level 4	# L3 & L4	% L3 & L4		
District	138	45	43	33%	31%	88	64%		
BOCES	2,086	555	374	27%	18%	929	45%		
SCRIC	3,296	852	528	26%	16%	1,380	42%		
State	165,814	39,521	38,352	24%	23%	77,873	47%		

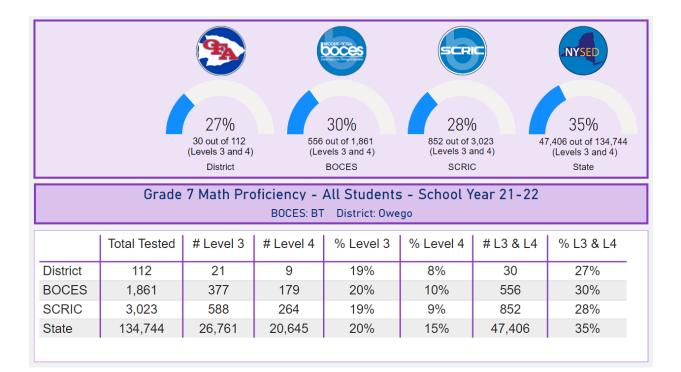


		9	(xxxes	SCR		NYSED		
		48% 61 out of 127 (Levels 3 and 4) District		32% 610 out of 1,897 (Levels 3 and 4) BOCES		, 0 3,099 1nd 4) C	38% 2,507 out of 137,201 (Levels 3 and 4) State		
Grade 6 Math Proficiency - All Students - School Year 21-22 BOCES: BT District: Owego									
	Total Tested # Level 3 # Level 4 % Level 3					# L3 & L4	% L3 & L4		
District	127	36	25	28%	20%	61	48%		
BOCES	1,897	387	223	20%	12%	610	32%		
SCRIC	3,099	<mark>6</mark> 33	339	20%	11%	972	31%		
State	137,201	27,190	25,317	20%	18%	52,507	38%		

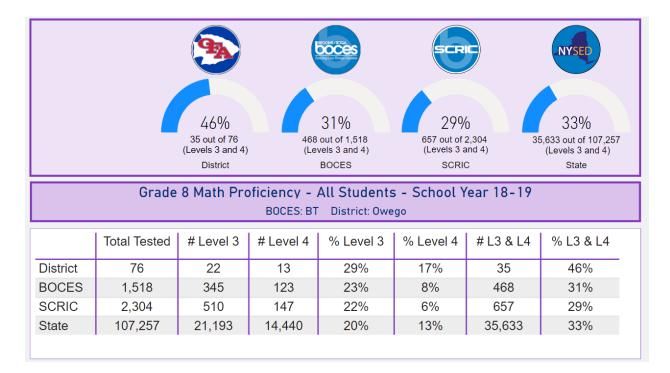
Grades 7 Math

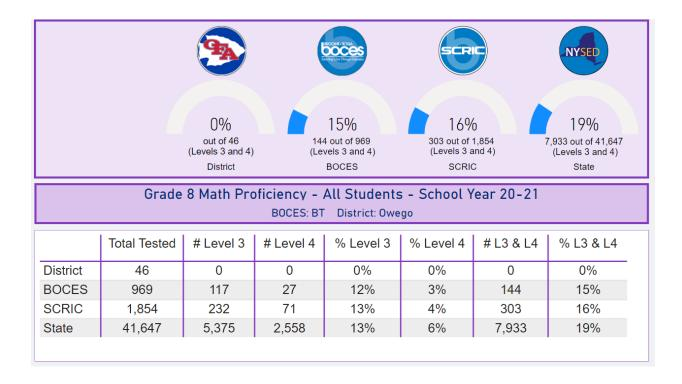


		9	(xxxes	SCR		NYSED		
		24% 27 out of 111 (Levels 3 and 4) District		33% out of 1,440 vels 3 and 4) BOCES	31% 789 out of 2,551 (Levels 3 and 4) SCRIC		40% 9,040 out of 71,869 (Levels 3 and 4) State		
Grade 7 Math Proficiency - All Students - School Year 20-21 BOCES: BT District: Owego									
	Total Tested # Level 3 # Level 4		# Level 4	% Level 3	% Level 4	# L3 & L4	% L3 & L4		
District	111	22	5	20%	5%	27	24%		
BOCES	1,440	352	123	24%	9%	475	33%		
SCRIC	2,551	599	190	23%	7%	789	31%		
State	71,869	17,157	11,883	24%	17%	29,040	40%		



Grades 8 Math:





	S					SCRIC				
		15% 17 out of 110 (Levels 3 and 4) District		15% out of 1,445 vels 3 and 4) BOCES	16% 387 out of 3 (Levels 3 a SCRIG	2,396 and 4)	23% 20,023 out of 86,138 (Levels 3 and 4) State			
	Grade 8 Math Proficiency - All Students - School Year 21-22 BOCES: BT District: Owego									
	Total Tested	# Level 3	# Level 4	% Level 3	% Level 4	# L3 & L4	% L3 & L4			
District	110	12	5	11%	5%	17	15%			
BOCES	1,445	174	42	12%	3%	216	15%			
SCRIC	2,396	306	81	13%	3%	387	16%			
State	86,138	12,552	7,471	15%	9%	20,023	23%			