Collaborative Team Facilitator Meeting #5

January 9, 2020

1st Semester Work

Unpack the Learning

PLC Process Question #1: What do we want students to learn?

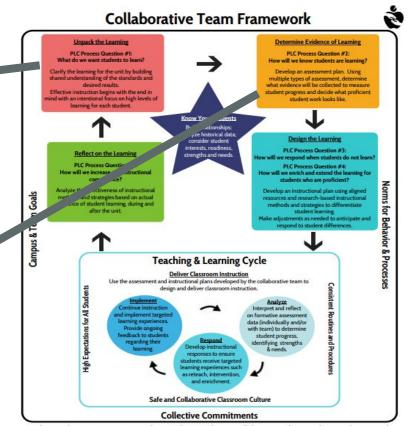
Clarify the learning for the unit by building shared understanding of the standards and desired results.

Effective instruction begins with the end in mind with an intentional focus on high levels of learning for each student.

Determine Evidence of Learning

PLC Process Question #2: How will we know students are learning?

Develop an assessment plan. Using multiple types of assessment, determine what evidence will be collected to measure student progress and decide what proficient student work looks like.



Professional Learning Communities focus on learning, have a collaborative culture, and are results oriented





How does this relate to the work we did throughout the 1st semester & moving forward?

"What gets monitored gets done."

Page 35

"A critical step in moving an organization from rhetoric to reality is to establish the indicators of progress to be monitored."

Page 103

"There is nothing more important in

determining the effectiveness of a team

than each member's understanding of

and commitment to the achievement of results-oriented goals to which the group holds itself mutually accountable."

"...then helping members develop the skills to achieve those goals, is one of the most important steps leaders can take in

building the capacity of a group to

function as a high-performing

collaborative team."

Page 115

"Teachers are not

creating a list but
building shared
knowledge of what the
most important skills,
concepts, and
understandings are that
will result in higher levels
of achievement. This is

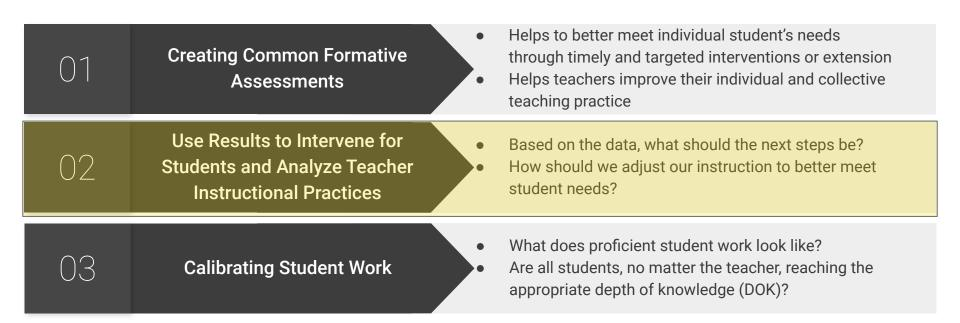
about focus, focus, focus."

Assessments

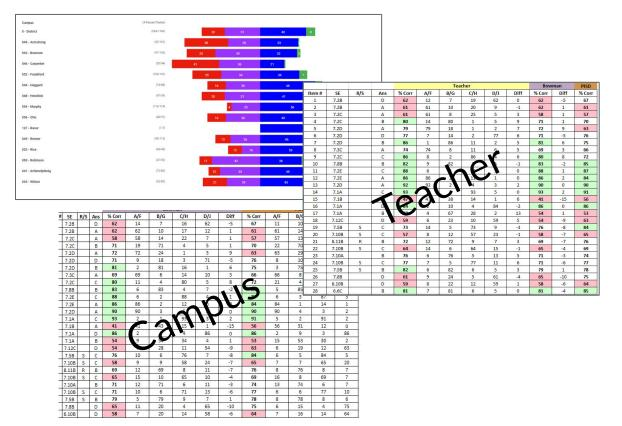
Throughout At the End Daily Lessons

of a Unit

PLC Question #2



Semester Exam Data



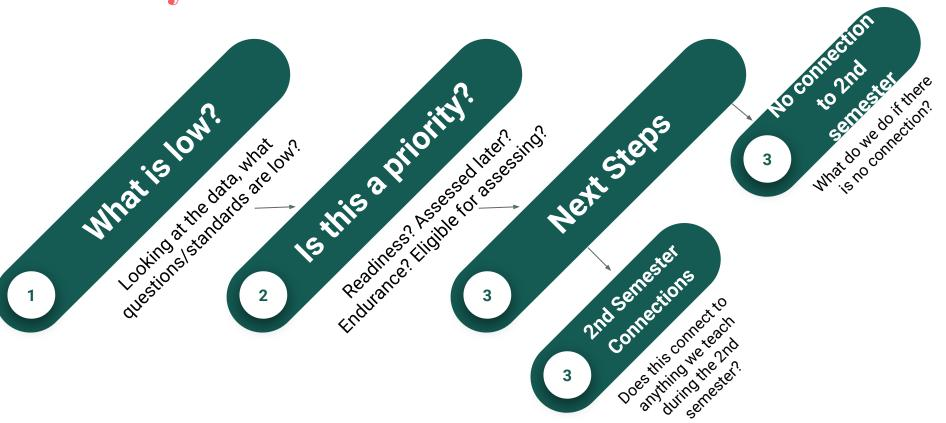


Data Breakdown

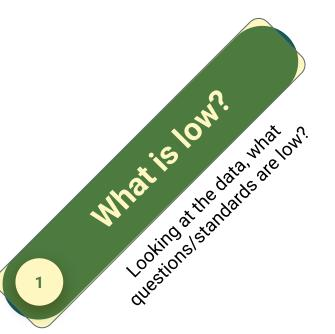
- Determine low standards
 - Choose the 10 lowest questions from the semester exam
 - Fill out Column 1 and 2
- 2. Determine if this is a priority standard
 - Is it a readiness standard, eligible for assessing, or an enduring standard?
 Fill out Column 3 and 4
- 3. Rank your TEKS. Your top 3 will be the focus for reteaching.
- 4. Determine if there are any 2nd semester connections
 - If so, what?
 - o If not, how can we reteach and reassess to ensure mastery?

Question #	% Correct	TEKS	Readiness/Supporting?	Rank
		0		

Priority Standards from Semester Exam



#1



Data Breakdown

- 1. Determine low standards
 - Choose the 10 lowest questions from the semester exam

Fill out Column 1 and 2

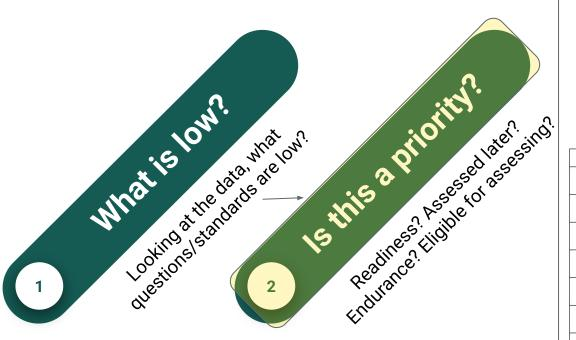
- 2. Determine if this is a priority standard
 - Is it a readiness standard, eligible for assessing, or an enduring standard?

Fill out Column 3 and 4

- 3. Rank your TEKS. Your top 3 will be the focus for reteaching.
- 4. Determine if there are any 2nd semester connections
 - o If so, what?
 - o If not, how can we reteach and reassess to ensure mastery?

Question #	% Correct	TEKS	Readiness/Supporting?	Rank
				×

#2



Data Breakdown

- 1. Determine low standards
 - o Choose the 10 lowest questions from the semester exam

Fill out Column 1 and 2

- 2. Determine if this is a priority standard
 - o Is it a readiness standard, eligible for assessing, or an enduring standard?

Fill out Column 3 and 4

- 3. Rank your TEKS. Your top 3 will be the focus for reteaching.
- 4. Determine if there are any 2nd semester connections
 - o If so, what?
 - o If not, how can we reteach and reassess to ensure mastery?

Question #	% Correct	TEKS	Readiness/Supporting?	Rank
Question #	// Correct	ILKS	Readiness/supporting:	Nalik
A				
				8
1				

Collaborative Team Discussion

As a collective group, determine the 3 most essential TEKS your team will focus on reteaching and reassessing in the upcoming weeks.



PLC Question #3

Design the Learning

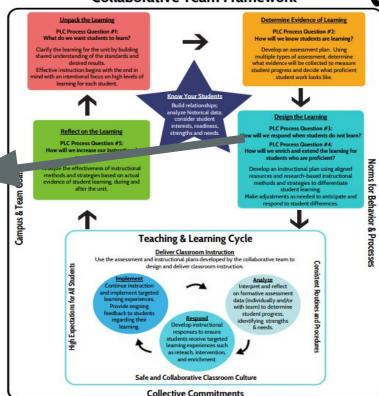
PLC Process Question #3: How will we respond when students do not learn?

PLC Process Question #4: How will we enrich and extend the learning for students who are proficient?

Develop an instructional plan using aligned resources and research-based instructional methods and strategies to differentiate student learning.

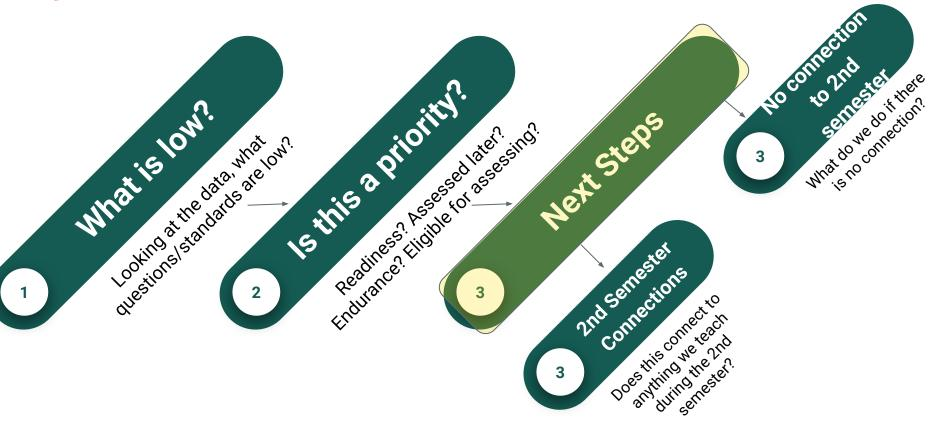
Make adjustments as needed to anticipate and respond to student differences.

Collaborative Team Framework



Professional Learning Communities focus on learning, have a collaborative culture, and are results oriented





Next Steps- No Connection to 2nd Semester

Goal:

- Have a campus <u>Resource Bank</u> teachers can pull from
 - Strategies to reteach standards that have no connection to new material

Next Week's PDH

01	Creating Common Formative Assessments		Helps to better meet individual student's needs through timely and targeted interventions or extension Helps teachers improve their individual and collective teaching practice
02	Use Results to Intervene for Students and Analyze Teacher Instructional Practices	÷	Based on the data, what should the next steps be? How should we adjust our instruction to better meet student needs?
03	Calibrating Student Work) :	What does proficient student work look like? Are all students, no matter the teacher, reaching the appropriate depth of knowledge (DOK)?

Next Week's PDH

- 1. Go through data to determine low, priority standards.
- 2. Create next steps to address the highest priority standards.
- 3. Share your next step commitments with your department.
 - a. We will revisit these during the March PD to see how things are going.

Collaborative Team Check In's

- Once per Month
- Not a "gotcha"
- Look-For's
 - Use of agenda to guide meeting
 - Work focused around 1 or more of 4 Essential Question
- Essential Question Look-For's
 - Q1: TEKS based, focused on Essential Standards
 - Q2: Referring to specific data, not general
 - Q3 and Q4: Focus on a plan with specific students in mind